2019

Both Graduate & Undergraduate
Certificate of Eligibility with Advanced Standing

The goal of this report is to share the available state data on novice teachers that this Educator Preparation Provider (EPP) recommended for certification. To create the report, the New Jersey Department of Education (NJDOE) has synthesized data from multiple sources. A list of these sources is available at the end of this report. Unless otherwise indicated, the data used in this report represents a one year cohort of teachers who earned a Certificate of Eligibility with Advanced Standing (CEAS) in the 2016-2017 school year who may have been employed in the 2018-2019 school year in a New Jersey public school. For additional details see further explanation in the glossary on the last page.

This report provides information in the following key areas:



### **Provider Profile**

Information that applies to all teacher preparation programs at the institution such as mission and location.



## **Completer Demographics**

Demographic information for candidates who completed a program at this institution and earned teacher certification in New Jersey.



### **Certification Assessments**

Data about program completer performance on required licensure assessments.



## Full Time Employment Outcomes

Data about program completers from this institution working in New Jersey public schools.



### **Evaluation Results**

Evaluation data for certified program completers from the 2016-17 school year employed in the 2017-18 school year.



Glossary



New Jersey Department of Education Educator Preparation Provider Performance Reports

### **Bloomfield College - CEAS**

2019

Both Graduate & Undergraduate
Certificate of Eligibility with Advanced Standing



### **Provider Profile**

Information that applies to all teacher preparation programs at the institution such as mission and location.

### Mission<sup>1</sup>:

To prepare students to attain academic, personal, and professional excellence in a multicultural and global society. The College is committed to enabling students, particularly those who have traditionally been excluded from higher education, to realize their intellectual and personal goals. Programs of study are rooted in the liberal arts and assist students in obtaining the skills, knowledge, and values they need to become empowered, active individuals engaged in renewing themselves, their relationships, their workplaces, and their communities. Programs are designed to help students think critically and quantitatively, speak effectively, write clearly, develop aesthetic appreciation, and integrate feelings and values. We believe students must gain a greater understanding of and appreciation for other cultures and for the unique racial and cultural diversity of the United States. One of the strengths of the College is the rich diversity of its students. The College is committed to this richness because it provides an ideal context for personal growth and a basis for a better society. In joining Bloomfield College, each person assumes a personal responsibility to strive to achieve academic excellence, to take full advantage of the resources offered, and to contribute to the quality of the College community.



Both Graduate & Undergraduate Certificate of Eligibility with Advanced Standing



### **Provider Profile**

Information that applies to all teacher preparation programs at the institution such as mission and location.



Website: https://www.bloomfield.edu/

This Provider has 31 Partnerships<sup>2</sup> with NJ Schools or Districts and is accredited<sup>3</sup> through the Council for the Accreditation of Educator Preparation.

#### Financial Aid<sup>4</sup> Options:

AmeriCo	orps
---------	------

Federal Direct Loans

Federal PELL Grants

Federal Perkins

Federal Work Study

Law Enforcement Memorial Scholarship

NJ Class Loans

NJ Educational Opportunity Fund

NJ Governors Industry

NJ Governors Urban Scholarship

**NJ STARS** 

NJ Survivor Tuition Benefits

NJ Tuition Aid Grant (TAG)

NJ WTC

**Teach Grant** 

Title IV Financial Aid

Other

Data Not Provided

<sup>&</sup>lt;sup>2</sup> A partnership is a formal or informal agreement with a school or district where candidates can complete program requirements. Partnerships are provided by institution.

<sup>&</sup>lt;sup>3</sup> Teacher preparation programs are accredited at least every 7 years.

<sup>&</sup>lt;sup>4</sup> More information about financial aid options is available in the glossary at the end of this report.



Both Graduate & Undergraduate
Certificate of Eligibility with Advanced Standing



## **Completer Demographics**

Demographic information for candidates who completed a program at this institution and earned teacher certification in New Jersey.

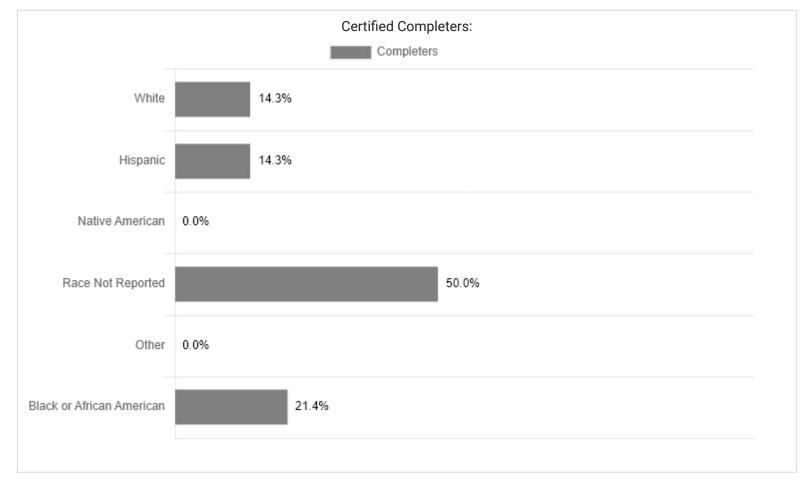




### **Completers by Gender:**

Female 85.7% Male 14.3%

#### **Populations by Race:**





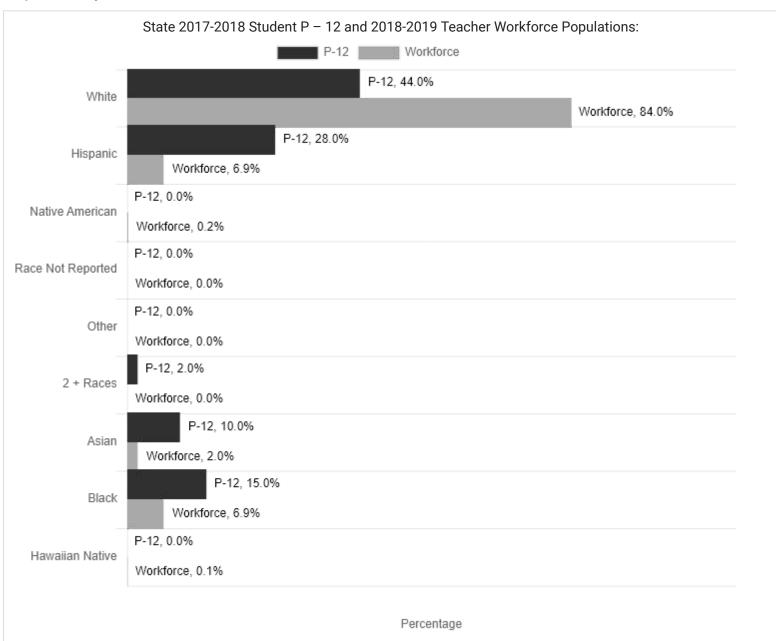
Both Graduate & Undergraduate
Certificate of Eligibility with Advanced Standing



## **Completer Demographics**

Demographic information for candidates who completed a program at this institution and earned teacher certification in New Jersey.

#### **Populations by Race:**





2019

Both Graduate & Undergraduate
Certificate of Eligibility with Advanced Standing



## **Certification Assessments**

Data about program completer performance on required licensure assessments.

#### **Content Assessment**

Praxis II<sup>5</sup> Results: Average Scaled Score

Taxis in Results. Average Scaled Score			
Praxis II Test	EPP Average Scaled Score	Test Cut Score	State Average Scaled Score
Early Childhood Education	*	156	170
Early Childhood: Content Knowledge (former PRAXIS test)	*	159	171
English Language Arts: Content Knowledge	*	167	178
Mathematics Subtest	*	157	177
Mathematics Subtest (former PRAXIS test)	*	164	161
Middle School Mathematics	*	165	174
Middle School Science	*	150	159
Reading and Language Arts Subtest	*	157	170
Reading and Language Arts Subtest (former PRAXIS test)	*	165	170
Science Subtest	*	159	170
Science Subtest (former PRAXIS test)	*	159	162
Social Studies Subtest	*	155	166
Social Studies Subtest (former PRAXIS test)	*	155	159



2019

Both Graduate & Undergraduate
Certificate of Eligibility with Advanced Standing



# **Certification Assessments**

Data about program completer performance on required licensure assessments.

#### Basic Skills Assessment

Praxis Core Results:

This data is not yet available but may be included in future iterations.

#### Performance Assessments

Educative Teacher Performance Assessment (edTPA<sup>6</sup>) Timeline:

School Year	Requirement and Scoring
	All CEAS candidates complete the assessment for certification but do not need to meet a specific cut score.
2017-2018	All CE holders complete the assessment but do not need to meet a specific cut score if the assessment is taken during this school year
	All CEAS candidates complete the assessment for certification but do not need to meet a specific cut score
2018-2019	All CE holders complete the assessment but do not need to meet a specific cut score if the assessment is taken during this school year
0010 0000	Cut score set at one standard error of measurement below the national recommendation
2019-2020	Note: 13-rubric handbooks (cut score of 32), 15-rubric handbooks (cut score of 37), 18-rubric handbooks (cut score of 44)
2020-2021	Cut score determined by New Jersey standard setting process

2019

Both Graduate & Undergraduate Certificate of Eligibility with Advanced Standing



# Full Time Employment Outcomes

Data about program completers from this institution working in New Jersey public schools.

### 2016-2017 Persistence<sup>7</sup> Trend:



Of the 14 **Certified Completers** from the 2016-2017 SY

#### School Level:

5 (71.4%) of those employed completers maintained employment during the 2018-2019 SY with a median salary of \$53,600

#### **District Level:**

5 (71.4%) of those employed completers maintained employment during the 2018-2019 SY with a median salary of \$53,600



were employed as of the 2017-2018 SY

#### **State Level:**

5 (71.4%) of those employed completers maintained employment during the 2018-2019 SY with a median salary of \$53,600

## 2015-2016 Persistence<sup>7</sup> Trend:



Of the 22 **Certified Completers** from the 2015-2016 SY

#### School Level:

3 (50.0%) of those employed completers maintained employment during the 2017-2018 SY with a median salary of \$52,892

#### **District Level:**

5 (83.3%) of those employed completers maintained employment during the 2017-2018 SY with a median salary of \$50,225



were employed as of the 2016-2017 SY

#### State Level:

6 (100.0%) of those employed completers maintained employment during the 2017-2018 SY with a median salary of \$52,892

<sup>&</sup>lt;sup>7</sup> Candidates who continued with their employment at the school, district, or state level from one year to the next.

<sup>\*</sup> Note: The NJDOE collects demographic and salary data through NJSMART and TCIS. Salary data is suppressed if the average salary of Full Time Employed Teachers (FTE) in a region is less than \$30,000 and the count of FTE Teachers is greater than 0. If the count of FTE Teachers is 0, then N/A will appear in the cell. For more information see the glossary.



2019

Both Graduate & Undergraduate
Certificate of Eligibility with Advanced Standing



# **Full Time Employment Outcomes**

Data about program completers from this institution working in New Jersey public schools.

### **Employment by Certification Count:**

Category	Count of Certified Individuals	Employed as of October 15, 2018	Percent Employed as Teachers
One Endorsement	8	4	50.0%
Two or More Endorsements	6	3	50.0%

## **Employment by Certification Area:**

Category	Count of Certified Individuals	Employed as of October 15, 2018	Percent Employed as Teachers
All Programs	14	7	50.0%
Elementary School	4	3	75.0%
Elementary School Teacher with Mathematics Specialization: in Grades 5 - 8	1	1	100.0%
Elementary School with Subject Matter Specialization: Science in Grades 5 - 8	1	1	100.0%
Teacher of Preschool through Grade 3	9	5	55.6%
Teacher of Students with Disabilities	4	1	25.0%



2019

Both Graduate & Undergraduate
Certificate of Eligibility with Advanced Standing



## **Full Time Employment Outcomes**

Data about program completers from this institution working in New Jersey public schools.

### Compensation by Region:

Category	Number of Teachers	Median Salary (all teachers)	Median Salary (employed program completers)
Northern Region	6	\$53,600	\$53,600
Undefined Region	1	\$44,800	\$NA

### **Employment by School Classification:**

Category	Employed as of October 15, 2018	Percent Employed as Teachers	Percentage Employed Statewide
Focus	1	14.3%	6.6%
Not Classified	4	57.1%	88.6%
Priority	2	28.6%	2.5%
Reward	0	0.0%	2.3%



2019

Both Graduate & Undergraduate
Certificate of Eligibility with Advanced Standing



## **Full Time Employment Outcomes**

Data about program completers from this institution working in New Jersey public schools.

### **Employment by School Category:**

Category	Employed as of October 15, 2018	Percent Employed as Teachers	Percentage Employed Statewide
Charter	1	14.3%	6.8%
District	6	85.7%	91.3%
Vocational	0	0.0%	1.8%

2019

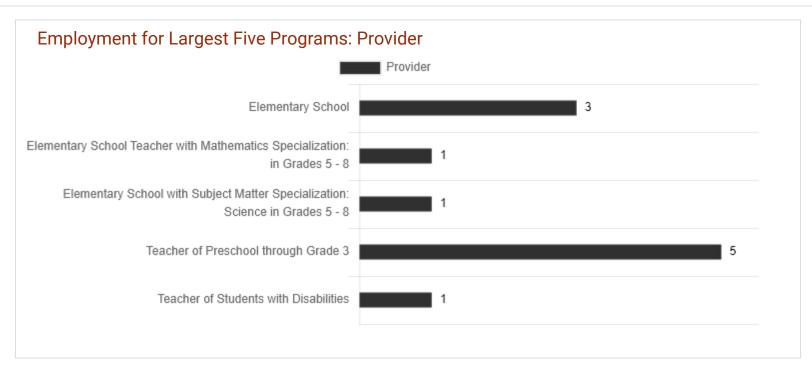
### **Bloomfield College - CEAS**

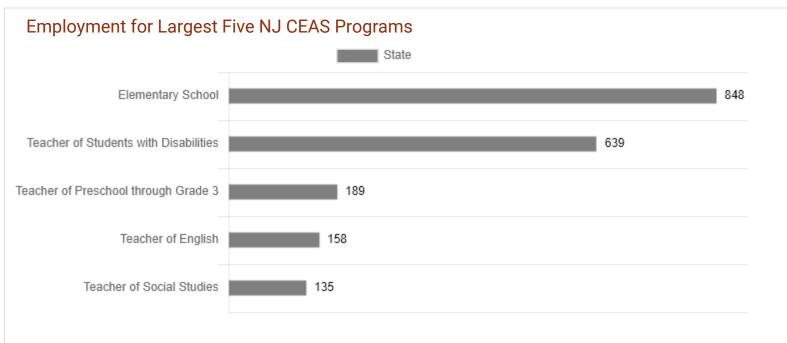
Both Graduate & Undergraduate
Certificate of Eligibility with Advanced Standing



## **Full Time Employment Outcomes**

Data about program completers from this institution working in New Jersey public schools.







2019

Both Graduate & Undergraduate
Certificate of Eligibility with Advanced Standing



### **Evaluation Results**

Evaluation data for certified program completers from the 2016-17 school year employed in the 2017-18 school year.

HIGHLY EFFECTIVE Score: 3.50-4.00 EFFECTIVE Score: 2.65-3.49


PARTIALLY EFFECTIVE Score: 1.85-2.64 INEFFECTIVE Score: 1.00-1.84 **NE** 

(Not Evaluated)

### Summative Score

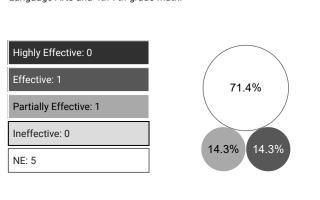
Summative scores are based on multiple measures of student achievement and teacher practice. While all teachers receive an annual summative evaluation, the components used to determine the summative score vary depending on the grades and subjects that educators teach.

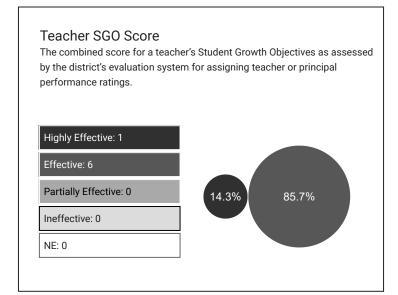




#### Teacher SGP Score

Median Student Growth Percentile (mSGP) scores are one of the multiple measures of student achievement for qualifying teachers of 4th-8th-grade Language Arts and 4th-7th-grade Math.





Note: Teachers classified as "NE (Not Evaluated)" are not included in the charts but are included in Counts.



2019

Both Graduate & Undergraduate
Certificate of Eligibility with Advanced Standing

# **Glossary:**

Term	Definition
Accreditation	Teacher preparation programs are accredited at least every 7 years. An institution that has a professional education unit and has completed successfully a review process by a national professional organization recognized by the Council on Higher Education Accreditation or approved by the Commissioner. The institution must meet State, professional, and institutional standards as determined by a review of its individual programs and overall capacity to prepare education professionals.
CEAS Educator Preparation Program	A program provided by an accredited higher education institution. This program primarily occurs prior to a candidate actively working under a provisional certificate.
Certificate of Eligibility with Advanced Standing (CEAS)	A certificate with lifetime validity issued to persons who have completed degree, academic study, applicable test requirements, and CEAS educator preparation programs for certification. The CEAS permits the applicant to seek and accept employment in positions requiring certification.
Data Collection and Reporting	The New Jersey Department of Education (NJDOE) collects and aggregates the data used for this report from multiple sources. Suppression rules have been applied for the assessment, compensation, and evaluation data included in this report to prevent the identification of individuals and the disclosure of their personal information. The NJDOE collects:  • Certification data from EPPs and individuals through the Teacher Certification Information System (TCIS), which contains all information regarding the certification status of teachers who have applied for and/or hold a New Jersey certification.  • Employment and Compensation data from school districts through the staff-level Standards Measurement and Resource for Teaching (NJSMART) data system.  • Higher Education data from the Office of the Secretary of Higher Education's (OSHE) Student Unit Record (NJSURE) system. OSHE collects data from Institutions of Higher Education (IHE's), but not all IHEs are required to submit data to the NJSURE database. Non-submitting institutions have been noted in the report.  • Program level data from EPPs through the teacher preparation program approval process.  • School level category data is calculated using growth and proficiency data. This data includes student assessment data, graduation rates, and student growth over time.  • Student level demographic data from school districts through the student-level Standards Measurement and Resource for Teaching (NJSMART) data system.
edTPA	Educative Teacher Performance Assessment (edTPA) is the Commissioner-approved assessment measuring a candidate's ability to prepare a lesson, deliver instruction, and assess student learning.
Evaluation: Annual Summative Evaluation Rating	An annual evaluation rating that is based on appraisals of educator practice and student performance, and includes all measures captured in a teaching staff members evaluation rubric. The four summative performance categories are highly effective, effective, partially effective, and ineffective.
Evaluation: Student Growth Objective (SGO)	An academic goal that teachers and designated supervisors set for groups of students.
Evaluation: Student Growth Percentile (SGP)	A specific metric for measuring individual student progress on Statewide assessments by tracking how much a students test scores have changed relative to other students Statewide with similar scores in previous years.
Evaluation: Teacher Practice Score	Performance on a state-approved teacher practice instrument (e.g., Danielson, Marzano, et al.), which is used to gather evidence primarily through classroom observations.
Evaluation	A combination of scores (Student Growth Percentile (mSGP), teacher practice, and student growth objective) that provide a look into teacher effectiveness.
Expired Assessments	When the State Board of Education adopts a resolution to replace a required PRAXIS II test, the replaced test becomes expired. In cases where an individual earns a passing score on the previously required test.



New Jersey Department of Education Educator Preparation Provider Performance Reports

# **Bloomfield College - CEAS**

2019

Both Graduate & Undergraduate Certificate of Eligibility with Advanced Standing

# **Glossary:**

Term	Definition
Financial Aid	<ul> <li>TEACH Grant – The Teacher Education Assistance for College and Higher Education program provides grants to students who agree to teach for four years at an elementary, secondary, or educational service programs, made up of three primary programs that each take a different approach to improving lives and fostering civic engagement. Members commit their time to address critical community needs like increasing academic achievement, mentoring youth, fighting poverty, sustaining national parks, preparing for diseasters, and more.</li> <li>Federal Title IV Financial Aid – Title IV is a term that refers to federal financial aid funds.</li> <li>NJ Class Loans – The Higher Education Student Assistance Authority offers the NJ Class Family Loan for Higher Education to help students pay for college costs not already covered by other sources.</li> <li>Federal PELL Grant – The federal Pell Grant Program provides need-based grants to low-income undergraduate and certain post baccalaureate students to promote access to post secondary education.</li> <li>Federal PELL Grant – The federal Pelk Instance is a low-interest loan for both undergraduate and graduate students in need that helps students finance the costs of postsecondary education.</li> <li>Federal Direct – Formerly known as Stafford Loans, the William D. Ford Federal Direct Subsidized and Unsubsidized Loans are available to help pay for educational expenses.</li> <li>NJ Tuition Aid Grant (TAG) – This is a need-based grant awarded to NJ residents. The award amount varies depending on financial need, cost of attendance, and available funding.</li> <li>NJ Educational Opportunity Fund – The Educational Opportunity Fund provides financial assistance and support services to students from educationally and economically disadvantaged backgrounds who attend institutions of higher education in the State of NJ.</li> <li>Federal Work-Study – Federal Work Study provides part-time jobs for undergraduate and graduate students with financia</li></ul>
Partnership	A formal or informal agreement with a school or district in New Jersey in which candidates may complete program requirements.
Praxis II	Subject-specific assessments that measure a teaching candidate's content knowledge for the endorsement(s) sought.
Program Completer	Individuals who have successfully completed an approved teacher preparation program to earn certification in New Jersey.
Program Provider	The hosting organization for an educator preparation program.